


# Airius Model 10, 15 & 25 Product Information Sheet

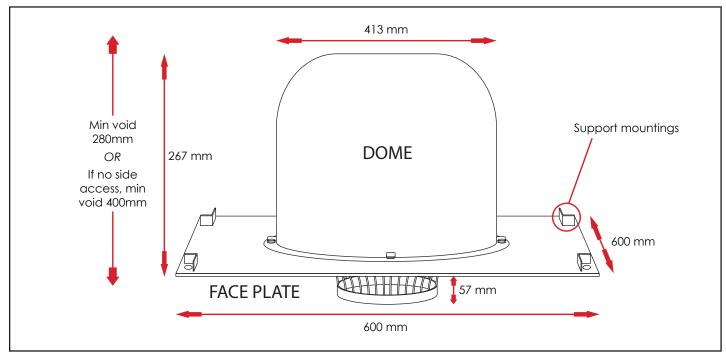


**PROPERTIES** 

Page 1 of 2

# DIMENSIONS





## HOUSING

- 600mm x 600mm lay-in ceiling mount
- PC/ABS Resin
- 5VA flame resistance rating

## NOZZLE LENGTHS - from face plate

- Models 10, 15 & 25 Short = 120mm
- Models 10, 15 & 25 Standard = 222mm

## COLOUR

- Cool gray 2C Off white as standard
- Can be tailor painted to your colour specifications

### WARRANTY

- 5 years parts and workmanship from shipping date
- 90 day money back guarantee (T's & C's apply)

P.O. Box 1812, Byron Bay, NSW 2481



# Airius Model 10, 15 & 25 Product Information Sheet



SS

# PLACEMENT

### PREPARATION

- Install electrical circuit(s) and outlet(s) in accordance with national and local electric codes
- Outlets should generally be mounted vertically unless a "twist/locking" type is being used
- Wall switch may be installed in circuit to disable power and prevent electrical hazards when servicing
- Confirm electrical continuity of Airius unit on the ground before permanently mounting in the ceiling

### INSTALLATION

- The Airius unit performs best when air column from the nozzle is unimpeded to the floor
- Use professionally installed hardware, capable of supporting a minimum of five times the weight
- Hardware to hang the unit includes but is not restricted to: Hooks, chains, cables, carabiners, bridle rings, beam clamps and bolts
- Density of the placement is directly related to the effectiveness, performance and savings
- Mount out of reach from people and animals
- Floor plans, mezzanines, office locations, machinery, people placement, plumbing, lighting, duct work, electrical systems, natural light/air systems, cranes, doors, windows, ventilation and fire suppression systems are all factors in properly locating the Airius system within the ceiling

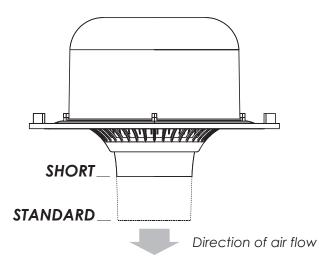
### OPERATION

- Designed to operate 24 hours-a-day, 7 days-aweek to maintain thermal equalization/humidity equalization
- Use optional speed control to fine tune RPM if needed

### MAINTENANCE

- Frequency of cleaning will vary by application and environment
- You may clean the plastic housing with a damp warm cloth, using mild household detergents
- Do not use petroleum products, thinners or solvents to clean any part of the Airius unit
- If the Airius unit fails, contact manufacturer





## **MATERIALS & PROPERTIES**

- Constructed from recyclable materials
- The outer shell, stator and fan blades are fire rated 5VA materials



Airius LLC, © 2011. All Rights Reserved.

www.airius.com.au

Tel: +61 (0) 401 84 8888

Airius Oceania

P.O. Box 1812, Byron Bay, NSW 2481